# Faldes





## **PLATE EXCHANGER**

High-efficiency polymeric membrane counter-flow ERV

## **CASING** (Standard)

Material: 24-gauge galvanized steel Drain connections: optional Duct connections: 4"(102 mm) Insulation: EPS molded polystyrene

Length: 23" (584.2 mm) Height: 19" (482.6 mm) Width: 16" (406.4 mm) Weight: 51 lb (23 kg)

Exhaust Damper: Closed by gravity

Swivel ports for horizontal, vertical, oblique or mixed

installations.



#### **MOUNTING**

Mounting chains included Wall mounting optional (P/N 699921)



## **ELECTRICAL SPECIFICATIONS**

120 V, 60 Hz, 181 W, 2.46 A



## **FILTERS**

(Standard)

Quantity:

2 washable MERV 6 filters (P/N 699771) Optional filter types: MERV 8 (P/N 699772),

MERV 13 (P/N 699881)

# **InspirAIR® ELITE**

# ERV

# **EK125-TF**

130 CFM at 0.4 in.w.g











UNIT

CORE



Two motorized impelers (backwards inclined)

Quick-connect motors for easy and efficient maintenance
PSC motor



#### **DEFROST**

Automatic Programmed Recirculation: Cycles are controlled by a temperature sensor when the outside temperature drops below 10.4°F (-12°C).

#### **WARRANTY**

Limited 5 years on the cores and all covered components.

# WALL CONTROLS

Low voltage dry contact (24VAC) for interlock with heating and cooling systems. For more details, please refer to the wall control specification sheets.



Digital Multifunction Control (P/N 611242-FC)



LCD Electronic Multifunction Control (P/N 611227)



20/40/60 Minute Timer (P/N 611228)



Speed Control (Low/Intermittent/High) (P/N 611229)

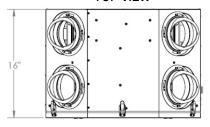


Mode Control (Recirculation) (P/N 611230)

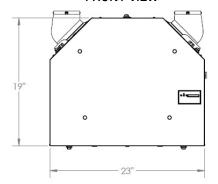
# **Faldes** DIMENSIONS (INCHES)



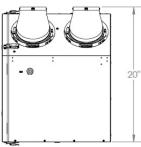






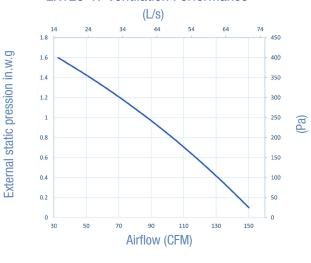






# **EK125-TF: PERFORMANCE**

# **EK125-TF Ventilation Performance**



Thermal Performance – EK125-TF									
Supply Tem- perature		Net Airflow		Power Consu- med	Sensible	Adjusted Sensible	Latent Recovery/	Total	
°F	°C	CFM	L/s	(w)	Recovery Efficiency	Recovery Efficiency	Moisture Transfer	Recovery Efficiency	
Heating									
32	0	36	17	56	87%	99%	95%	-	
32	0	50	23	67	86%	95%	91%	-	
32	0	64	30	77	84%	92%	87%	-	
32	0	81	38	89	82%	90%	84%	-	
14	-10	64	30	81	84%	90%	86%	-	
Cooling									
95	35	64	30	80	-	-	84%	76%	

Project:	Architect:
Location:	Engineer:
Model #:	Contractor:
Quantity:	Comments:
Submitted By:	
Date:	





